

This is use for Login and find the support video of Blackboard

BlackBorad

User guide for Faculties

IT Application Development Center

Welcome to Blackboard Guide:

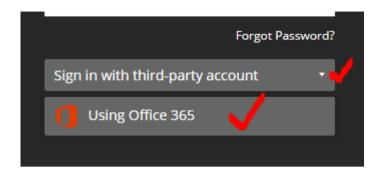
- 1- Always use Google Chrome Browser for better result.
- 2- Open direct Url: https://ubt.blackboard.com
- 3- Open from UBT website E-services >> Blackboard Box >> Click on Login button https://www.ubt.edu.sa/en-us/Eservice



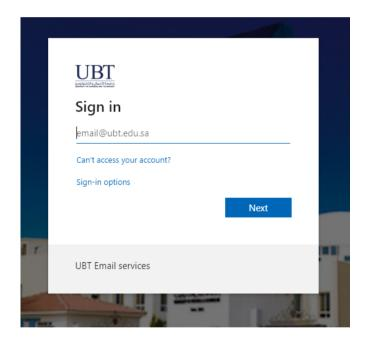
4- Once you click on Login link, you find Blackboard authentication page. [can see in below].



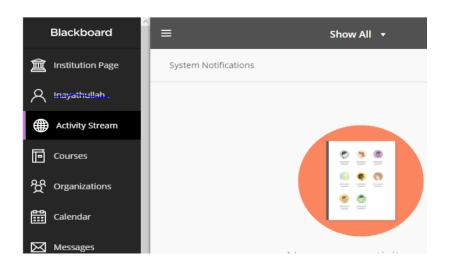
5- Here we are using Sign-in option, with third-party account – It has **Using Office 365** option [as show in below picture]



6- Here you have to select Using Office 365 option, and login with your UBT official email ID with password. [as shown in below picture].

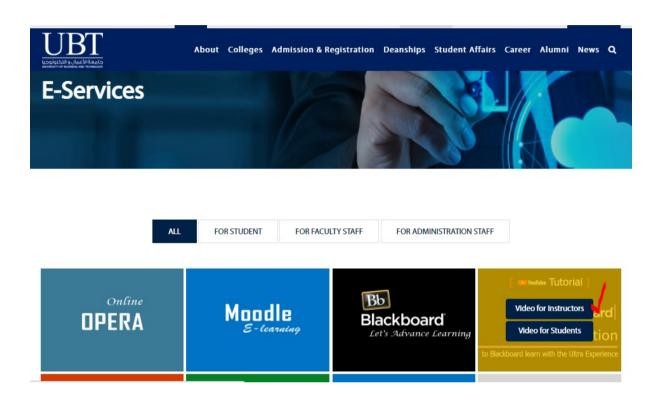


7- Once you login with UBT official email, logged to Blackboard Environment.



8- From Here, you can find the Blackboard support in video's for Instructors and Students.

Open UBT Website >> Eservices >> Video's for Instructors link Button [as shown in below]. https://www.ubt.edu.sa/en-us/Eservice



Thank you.

Best Regards,

IT Application Development Center.

More Support for Faculties:

Email_ID: bb_facultysupport@ubt.edu.sa

More Support for Students:

Email_ID:: bb_studentsupport@ubt.edu.sa